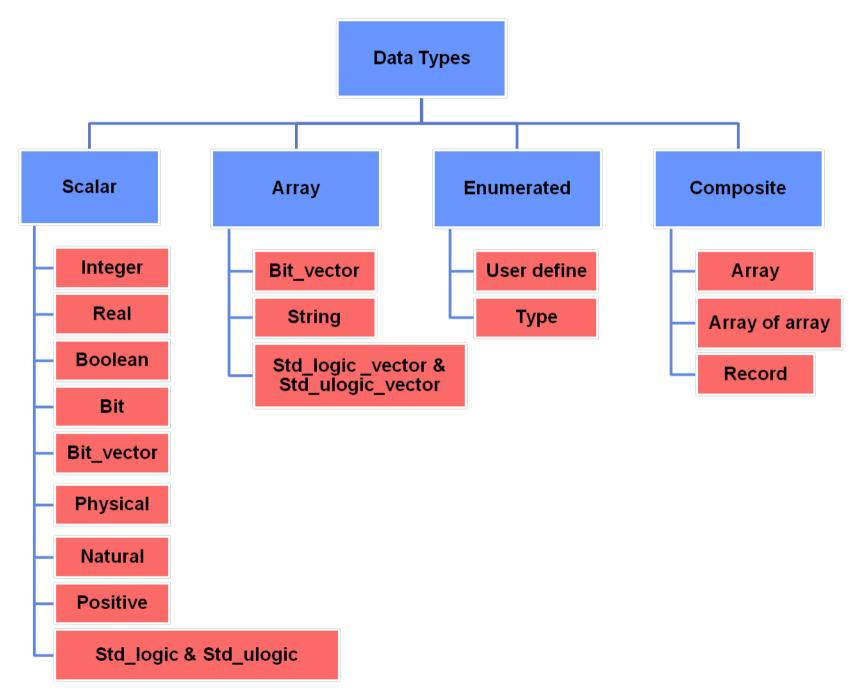
- What is a "Data Type"?
 - This is a classification objects/items/data that defines the possible set of values which the objects/items/data belonging to that type may assume.
 - E.g. (VHDL) integer, bit, std_logic, std_logic_vector
 - Other languages (float, double, int, char etc)

- Predefined Data Types
 - Specified through the IEEE 1076 and IEEE 1164 standards
 - The IEEE Standard 1076 defines the VHSIC Hardware
 Description Language or VHDL
 - Developed by Intermetrics, IBM and Texas Instruments for United States Air Force.
 - 1076-1987 was the first version
 - Revised in 1993, 2000, 2002, and 2008



- Package standard of library std (Included by default):
 - bit type (0, 1)
 - bit vectors (group of multi-bit signal \rightarrow bus)
 - Example
 - SIGNAL x: BIT;
 - SIGNAL y: BIT_VECTOR (3 DOWNTO 0);
 - SIGNAL w: BIT_VECTOR (0 TO 7);
 - Signal assignment operator <=

- w <= "01110001";

- Package standard of library std (Included by default):
 - BOOLEAN (TRUE, FALSE)
 - Example
 - variable VAR1: boolean := FALSE;
 - INTEGER (32 bit, -2,147,483,647 to +2,147,483,647
 - Example
 - SIGNAL SUM: integer range 0 to 256 := 16;
 - REAL (from -1.0E38 to +1.0E38)
 - Example
 - constant Pi : real := 3.14159;

- The IEEE Standard 1164
 - Introduce Multivalue Logic (std_logic_1164) Packages
 - The primary data type std_ulogic (standard unresolved logic) consists of nine character literals in the following order:
 - 1. **'U' –** uninitialized (default value)
 - 2. 'X' strong drive, unknown logic value
 - 3. '0' strong drive, logic zero
 - 4. '1' strong drive, logic one
 - 5. 'Z' high impedance (for tri-state logic)

- 6. 'W' weak drive, unknown logic value
- 7. 'L' weak drive, logic zero
- 8. 'H' weak drive, logic one
- 9. '-' don't care

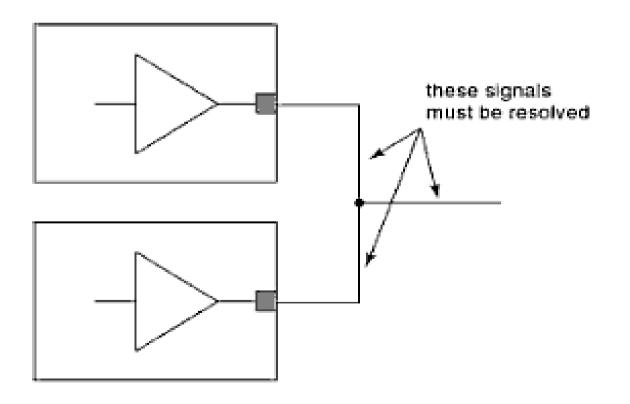
- std_ulogic and its subtype (std_logic, std_logic_vector, std_ulogic_vector) values can be categorized in terms of their state and strength (forcing, weak and high impedance.)
- Weak strength is used for multi-driver inputs catering for pullup/pulldown

• std_ulogic data type possible values and corresponding strength

Data Value	State	Strength	Comment
U	Unitialised	None	Default value before simulation.
Х	Unknown	Forcing	Represents driven signals whose value cannot be determined as 1 or 0
0	0	Forcing	Represents signals from active output
1	1	Forcing	drivers
Z	None	High Impedance	Represents output of tri-state buffer when not enabled.
W	Unknown	Weak	Represents signals from resistive
L	0	Weak	drivers e.g. pull-up and pull-down resistors
н	1	Weak	163131013
-	Don't care	None	Allows synthesiser to decide whether to assign a 0 or a 1 for minimum systhesised logic circuit.

- std_ulogic
 - Is an unresolved data type
 - Declared in package STD_LOGIC_1164 of library IEEE.
 - All data signals are of unresolved type by default.
 - Unresolved data type signals cannot be driven by more than one driver/sources. (adding multiples sources will result in compiler error).
 - Helps checking that designer has not accidentally assigned two sources to a signal.

- Resolved Data Types
 - Always declared with a resolution function (within its library).
 - Resolution function defines all possible combinations of one or more source values and the correspond resolved value (result).



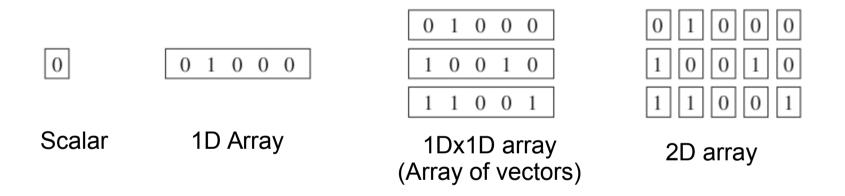
- std_logic (this is a resolved data type)
 - A subtype of std_ulogic
 - Declared in package STD_LOGIC_1164 of library IEEE as subtype std_logic is resolved std_ulogic;
 - Specified a resolution function called "resolved"

• std_logic resolution table

	Х	0	1	Z	W	L	Н	-
Х	Х	Х	Х	Х	Χ	Х	Χ	Х
0	Х	0	Х	0	0	0	0	Х
1	Х	Х	1	1	1	1	1	Χ
Ζ	Х	0	1	Ζ	W	L	Н	Χ
W	Х	0	1	W	W	W	W	Χ
L	Х	0	1	L	W	L	W	Χ
н	Х	0	1	н	W	W	Н	Χ
-	Х	Х	Х	Х	Х	Х	Χ	Χ

- std_logic declaration examples
 - SIGNAL x: STD_LOGIC;
 - SIGNAL y: STD_LOGIC_VECTOR (3 DOWNTO 0) := "0001";

- Arrays are collections of objects of the same type.
- Can be 1D (1 dimensional) of 2D (2 dimensional) arrays.
- Higher dimensional arrays are not synthesizable



• There are no pre-defined 2D or 1Dx1D arrays; have to be defined by designer.

• Defining VHDL Arrays

- First define a new data type
- Second declare a signal, variable or constant of the defined data type.

General Format of Array definition

TYPE type_name IS ARRAY (specification) OF data_type; SIGNAL signal_name: type_name [:= initial_value];

• Example:

TYPE row IS ARRAY (7 DOWNTO 0) OF STD_LOGIC;

- Defines a row (1D array) (data type) with of seven STD_LOGIC values with MSB on left.
- TYPE matrix IS ARRAY (0 TO 3) OF row;
- Defines an 1Dx1D ARRAY (matrix) data type containing 4 row defined in previous line.

SIGNAL x: matrix;

- Defines 1Dx1D signal of type matrix as defined in previous line

- Example:1Dx1D Array (of vectors) --- Alternative method *TYPE matrix IS ARRAY (0 TO 3) OF STD_LOGIC_VECTOR(7 DOWNTO 0);*
- Example:2D Array Data type

TYPE matrix2D IS ARRAY (0 TO 3, 7 DOWNTO 0) OF STD_LOGIC;

- Array construction is not based on vectors, but rather entirely on scalars.
- It is a 2 dimensional array of scalars

• Type Definition:

TYPE row IS ARRAY (7 DOWNTO 0) OF STD_LOGIC;-- 1D arrayTYPE array1 IS ARRAY (0 TO 3) OF row;-- 1Dx1D array

• Signal Declaration;

SIGNAL x: row; SIGNAL y: array1;

• Scalar Signal (array) assignment:

$x(0) \le y(1)(2);$

• Note the two pairs of parentheses since y is a 1Dx1D array.

• Type Definition:

TYPE array2 IS ARRAY (0 TO 3) OF STD_LOGIC_VECTOR(7 DOWNTO 0); -- 1Dx1D

TYPE array3 IS ARRAY (0 TO 3, 7 DOWNTO 0) OF STD_LOGIC;

-- 2D array

• Signal Declarations:

SIGNAL v: array2; SIGNAL w: array3;

• Scalar Signal Assignments:

 $x(1) \le v(2)(3);$ $x(2) \le w(2,1);$

• Single pair of parentheses since w is 2D array

TYPE row IS ARRAY (7 DOWNTO 0) OF STD_LOGIC; TYPE array1 IS ARRAY (0 TO 3) OF row; TYPE array2 IS ARRAY (0 TO 3) OF STD_LOGIC_VECTOR(7 DOWNTO 0); TYPE array3 IS ARRAY (0 TO 3, 7 DOWNTO 0) OF STD_LOGIC;

Signal Declaration;

SIGNAL x: row; SIGNAL y: array1; SIGNAL v: array2; SIGNAL w: array3;

•Scalar Signal Assignments:

 $y(1)(1) \le x(6);$ $y(2)(0) \le v(0)(0);$ $y(0)(0) \le w(3,3);$ $w(1,1) \le x(7);$ $w(3,0) \le v(0)(3);$

- Vector Signal Assignments *TYPE row IS ARRAY (7 DOWNTO 0) OF STD_LOGIC; TYPE array1 IS ARRAY (0 TO 3) OF row; TYPE array2 IS ARRAY (0 TO 3) OF STD_LOGIC_VECTOR(7 DOWNTO 0); TYPE array3 IS ARRAY (0 TO 3, 7 DOWNTO 0) OF STD_LOGIC;*
- Signal Declaration;

SIGNAL x: row; SIGNAL y: array1; SIGNAL v: array2; SIGNAL w: array3;

Legal Assignments

x <= y(0); y(1)(7 DOWNTO 3) <= x(4 DOWNTO 0); v(1)(7 DOWNTO 3) <= v(2)(4 DOWNTO 0);

Vector Signal Assignments

TYPE row IS ARRAY (7 DOWNTO 0) OF STD_LOGIC; TYPE array1 IS ARRAY (0 TO 3) OF row; TYPE array2 IS ARRAY (0 TO 3) OF STD_LOGIC_VECTOR(7 DOWNTO 0); TYPE array3 IS ARRAY (0 TO 3, 7 DOWNTO 0) OF STD_LOGIC;

Signal Declaration;

SIGNAL x: row; SIGNAL y: array1; SIGNAL v: array2; SIGNAL w: array3;

VHDL OPERATORS

• Logical operators

Logical operation	Operator	Example
AND	AND	Z <= (A AND B);
NAND	NAND	Z <= (A NAND B);
NOR	NOR	Z <= (A NOR B);
NOT	NOT	Z <= NOT (A);
OR	OR	Z <= (A OR B);
XNOR	XNOR	Z <= (A XNOR B);
XOR	XOR	Z <= (A XOR B);

VHDL OPERATORS

• Arithmetic operators

Arithmetic operation	Operator	Example
Addition	+	Z <= A + B;
Subtraction	-	Z <= A - B;
Multiplication	*	Z <= A * B;
Division	/	Z <= A / B;
Exponentiating	* *	Z <= 4 ** 2;
Modulus	MOD	Z <= A MOD B;
Remainder	REM	Z <= A REM B;
Absolute value	ABS	Z <= ABS A;

VHDL OPERATORS

• Relational operators

Relational operation	Operator	Example		
Equal to	=	If $(A = B)$ Then		
Not equal to	/=	If $(A \neq B)$ Then		
Less than	<	If $(A < B)$ Then		
Less than or equal to	<=	If (A \leq = B) Then		
Greater than	>	If $(A > B)$ Then		
Greater than or equal to	>=	If (A $>=$ B) Then		

VHDL Reserved Words

• Reserved words cannot be used by designers for identifiers such as variables, signal names, etc.

1			
abs	file	of	then
after	for	open	to
all		or	transport
and	generic	others	type
architecture		out	
array	if		until
	in	package	use
begin	inertial	port	
	inout	process	variable
case	is		
component		rem	wait
configuration	library	report	when
constant	linkage	rol	while
	loop	ror	with
downto	-		
	mod	select	xnor
else		signal	xor
elsif	nand	sla	
end	next	sll	
entity	nor	sra	
	not	srl	

Data Types: Advanced Topics

- Package std_logic_arith of library IEEE:
 - Defines SIGNED and UNSIGNED data types, plus several data conversion functions, like:
 - conv_integer(p),
 - conv_unsigned(p, b),
 - conv_signed(p, b), and
 - conv_std_logic_vector(p, b).
 - Allow arithmetic operations
 - Data conversion to be discussed in later slides

- Packages std_logic_signed and std_logic_unsigned of library IEEE:
 - Contain functions that allow operations with STD_LOGIC_VECTOR data to be performed as if the data were of type SIGNED or UNSIGNED, respectively.

User Defined VHDL Data Types

- User Defined Integer Data Types
 - Subtype of Integer
 - Examples
 - TYPE integer IS RANGE -2147483647 TO +2147483647;
 - TYPE my_integer IS RANGE -32 TO 32;
 - -- A user-defined subset of integers.
 - TYPE student_grade IS RANGE 0 TO 100;
 - A user-defined subset of integers or naturals.
 TYPE natural IS PANCE 0 TO +21/7/836/7.
 - TYPE natural IS RANGE 0 TO +2147483647;

User Defined VHDL Data Types

- User Defined ENUMERATED Data Types
 - Data type consisting of a set of named values.
 - Examples
 - **TYPE** bit IS ('0', '1');
 - TYPE my_logic IS ('0', '1', 'Z');

- This is the pre-defined type BIT

TYPE bit_vector IS ARRAY (NATURAL RANGE <>) OF BIT;
 This is the pre-defined type BIT_VECTOR.
 NATURAL RANGE <>, on the other hand, indicates that the only restriction is that the range must fall within the NATURAL range.

User Defined VHDL Data Types

- User Defined ENUMERATED Data Types
 - More Examples
 - TYPE state IS (idle, forward, backward, stop);
 - -- An enumerated data type, typical of finite state machines.
 - Two bits will be used to encode this data type values.
 - Idle will be the default value
 - TYPE color IS (red, green, blue, white, black);
 - -- Another enumerated data type.
 - Three bits will be used for encoding this data type.
 - Red will be the default value

VHDL Data Types:Records

- Like Arrays Arrays records are collections of objects.
- Unlike arrays records can contain objects of different data types.
- Example

TYPE birthday IS RECORD day: INTEGER RANGE 1 TO 31; month: month_name; – month_name datatype should be predefined END RECORD;

VHDL Data Types: Signed and Unsigned Types

- Defined in the **STD_LOGIC_ARITH** package of the IEEE library
- For arithmetic operations.
- Signal Declaration Examples SIGNAL x: SIGNED (7 DOWNTO 0); SIGNAL y: UNSIGNED (0 TO 3);
- Syntax is similar to that of STD_LOGIC_VECTOR not like integers
- An UNSIGNED value is a number never lower than zero. For example,
 - Unsigned "0101" = the decimal 5
 - Unsigned "1101" signifies 13.
 - Signed "0101" = the decimal 5
 - Signed "1101" signifies -3 (Two's complement)

VHDL Data Types: Signed and Unsigned Types

Operations Example

```
LIBRARY ieee;
USE ieee.std_logic_1164.all;
USE ieee.std_logic_arith.all;
```

```
SIGNAL a: IN SIGNED (7 DOWNTO 0);
SIGNAL b: IN SIGNED (7 DOWNTO 0);
SIGNAL x: OUT SIGNED (7 DOWNTO 0);
SIGNAL u: IN STD_LOGIC_VECTOR (7 DOWNTO 0);
SIGNAL v: IN STD_LOGIC_VECTOR (7 DOWNTO 0);
SIGNAL y: OUT STD_LOGIC_VECTOR (7 DOWNTO 0);
```

x <= a + b; x = a AND b; y = a + b; y = a AND b;

```
- -legal
- - illegal
- - illegal
- - legal
```

VHDL Data Types: Signed and Unsigned Types

- std_logic_signed and std_logic_unsigned packages allows both logical and arithmetic operations
- Example:

```
LIBRARY ieee;

USE ieee.std_logic_1164.all;

USE ieee.std_logic_unsigned.all;

...

SIGNAL a: IN STD_LOGIC_VECTOR (7 DOWNTO 0);

SIGNAL b: IN STD_LOGIC_VECTOR (7 DOWNTO 0);

SIGNAL x: OUT STD_LOGIC_VECTOR (7 DOWNTO 0);

...

v \le a + b; -- legal

w \le a AND b; -- legal
```

Type Conversion

- Direct operation between different data types is illegal in VHDL
- Solution!!!! = Data conversion
- Examples:

```
TYPE long IS INTEGER RANGE -100 TO 100;TYPE short IS INTEGER RANGE -10 TO 10;SIGNAL x : short;SIGNAL y : long;...y <= 2^*x + 5;-- error, type mismatchy <= long(2^*x + 5);-- OK, result converted into type long
```

Type Conversion

- Data conversion defined in STD_LOGIC_ARITH
- conv_integer(p) :
 - Converts a parameter p of type INTEGER, UNSIGNED, SIGNED, or STD_ULOGIC to an INTEGER value.
 - Notice that STD_LOGIC_VECTOR is not included.
- conv_unsigned(p, b):

Converts a parameter p of type INTEGER, UNSIGNED, SIGNED, or STD_ULOGIC to an UNSIGNED value with size b bits.

conv_signed(p, b):

Converts a parameter p of type INTEGER, UNSIGNED, SIGNED, or STD_ULOGIC to a SIGNED value with size b bits.

Type Conversion

- conv_std_logic_vector(p, b):
 - Converts a parameter p of type INTEGER, UN-SIGNED, SIGNED, or STD_LOGIC to a STD_LOGIC_VECTOR value with size b bits.
- Example:

```
LIBRARY ieee;
USE ieee.std_logic_1164.all;
USE ieee.std_logic_arith.all;
```

```
SIGNAL a: IN UNSIGNED (7 DOWNTO 0);
SIGNAL b: IN UNSIGNED (7 DOWNTO 0);
SIGNAL y: OUT STD_LOGIC_VECTOR (7 DOWNTO 0);
...
y <= CONV STD LOGIC VECTOR ((a+b), 8);
```

 a+b is converted from UNSIGNED to an 8-bit STD_LOGIC_VECTOR value, then assigned to y.

VHDL Data Type:Example

• Four Bit Adder ------ Solution 2: in/out=SIGNED ------

LIBRARY ieee; USE ieee.std_logic_1164.all; USE ieee.std_logic_arith.all;

ENTITY adder1 IS PORT (a, b : IN SIGNED (3 DOWNTO 0); sum : OUT SIGNED (4 DOWNTO 0)); END adder1;

ARCHITECTURE adder1 OF adder1 IS BEGIN sum <= a + b; END adder1;

VHDL Data Type:Example

Four Bit Adder----- Solution 2: out=INTEGER ------

LIBRARY ieee; USE ieee.std_logic_1164.all; USE ieee.std_logic_arith.all;

ENTITY adder2 IS PORT (a, b : IN SIGNED (3 DOWNTO 0); sum : OUT INTEGER RANGE -16 TO 15); END adder2;

ARCHITECTURE adder2 OF adder2 IS BEGIN sum <= CONV_INTEGER(a + b); END adder2;